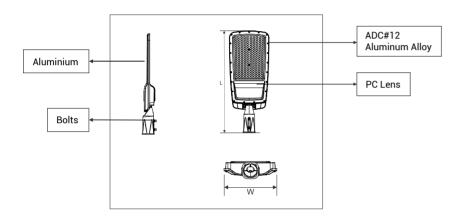
# OPTONICA

# **USER MANUAL**

# LED STREET LIGHT

Please take time to read this leaflet carefully and retain it for future reference.

## DIAGRAM



#### IMPORTANT SAFETY INFORMATION

- Do not wire this floodlight into the lighting circuit - use a switched fused spur.

- Before installation and servicingm disconnect the electrical supply at the mains.

- Carefully observe all instructions or warnings that are labelled on, or supplied withm your product.

- This product is suitable for outdoor use. If in any doubt, consult a qualified electrician.

## **FIXING INSTRUCTIONS**

Do not wire this fliidlight into the lighting circuit - use a switched fused spur.

This fitting must be earthed, concate a qualified electrician to install a suitable earth facility. Ensure the electricity is turned off at the mains before installing or maintaining any electrical fitting.

# NOTE

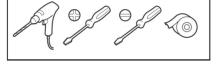
For new installations, check for any electrical cables or pipe work (gas/water) in the vicinity of the intended mounting point for this product, before proceeding with the installation.

# **GENERAL INFORMATION**

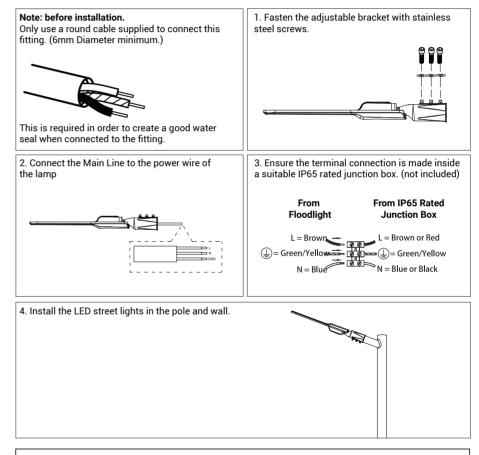
Do not mount ceiling/wall fittings onto damp surfaces such as newly painted or pleastered areas as this may cause discolouration of the finish.

Tolls which may be required:

- Drill
- Cross Head Screwdriver
- Small Electrical Slotted Screwdriver
- Insulation Tape



## INSTALLATION





This product should be disposed of responsibly at the end of its life. Please recycle where facilities exist. (Waste Electriacal ane Eceltronic Equipment Directive)

IMPORTER: Prima Group 2004 LTD, Bulgaria, 1784 Sofia, Mladost 1, bl. 144, Ground Floor; Phone: +359 2 988 45 72;