OPTONICA

Ultrathin Touch Wheel RF Remote Controller

SKU: 6387/6381

1 and 4 zone RGB+CCT/Touch color wheel/Wireless remote 30m distance/CR2032 battery







1 Zone RGB+CCT 4 Zone RGB+CCT

Features

- Apply to RGB+CCT LED controller.
- Ultra sensitive color adjustment touch wheel.
- · Each remote can match one or more receiver.
- CR2032 battery powered

Certification

· Operate with LED indicator light.

C€ RoHS @mc LVD RED

Technical Parameters

Input and Output	
Output signal	RF(2.4GHz)
Working voltage	3VDC(CR2032)
Working current	<5mA
Standby current	< 10µA
Standby time	1 year
Remote distance	30m(Barrier-free space)

Environment	
Operation temperature	Ta:-30°C ~ +55°C
IP rating	IP20

Safety and EMC FTSLEN 301 489-1 V2 2 3 EMC standard (EMC) ETSI EN 301 489-17 V3.2.4 Safety standard(LVD) EN 62368-1:2020+A11:2020 Radio Equipment(RED) FTSLEN 300 328 V2 2 2

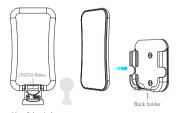
CE,EMC,LVD,RED

Warranty	
Warranty	3 years
Weight	
Net weight	37g
Gross weight	62g

Mechanical Structures and Installations







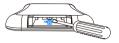
Note: Before the first use, please remove the protective film on the battery.

To fix the remote, two options are offered for selection:

Option 1: fix the remote' back holder on the wall with two screws. Option 2: adhere the remote' back holder to the wall with paster.

Note: If the LED indicator is not on when press key,

it is due to dead battery or bad contact caused by multiple plugging, please replace the battery, or raise the battery shrapnel with a screwdriver.



Operation

- When light is on, touch the color wheel, the indicator will display red.
- To extend battery life, no touch or press key operation after a few seconds. the touch wheel will enter sleep state, you need press any key to make touch wheel guit sleep state.

Match Remote Control (two match ways)

End user can choose the suitable match/delete ways. Two options are offered for selection:

Use the controller's Match key

Match.

Short press match key, immediately press on/off key (single zone remote) or zone key (multiple zone remote) on the remote

The LED indicator fast flash a few times means match is successful

Delete.

Press and hold match key for 5s to delete all match The LED indicator fast flash a few times means all matched remotes were deleted

Use Power Restart

Switch off the power, then switch on power, repeat again. Immediately short press on/off key (single zone remote) or zone key (multiple zone remote) 3 times on the remote The light blinks 3 times means match is successful.

Delete:

Switch off the power, then switch on power, repeat again. Immediately short press on/off key (single zone remote) or zone key (multiple zone remote) 5 times on the remote. The light blinks 5 times means all matched remotes were deleted

Key function

• 6387 1 zone RGB+CCT remote



On/Off: Short press turn on/off light.

Mode: Switch dynamic mode, short press run the next mode, long press 2s run mode cycle.

Speed/Saturation:

For dynamic mode, adjust mode speed.

short press 10 levels, long press 2s get the default speed. For static RGB color, adjust saturation,

short press 11 levels.

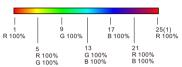
long press 1-6s for continuous 256 levels adjustment.

Brightness: Adjust brightness, short press 11 levels, long press 2s get max or min brightness. at the same time, multi-color wheel become brightness wheel CCT: Adjust color temperature, short press 11 levels, long press adjust WW+CW brightness.

Adjust color temperature by WW/CW channel.



RGB: Adjust static RGB color, short press get 24 kinds static color.

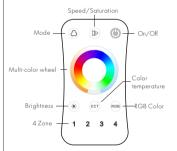


R/G/B: Short press get red, green or blue color directly.

long press 1-6s adjust R/G/B brightness continuously to achieve millions of colors.

Scene: Short press recall the scene, long press 2s save the current color into scene.

• 6381 4 zone RGB+CCT remote



Can also be used as four zone universal remote, each zone can match single color, dual color(WW/CW), RGB, RGBW or RGB+WW/CW controller

Zone 1/2/3/4 + (*) : Single color

Zone $1/2/3/4 + \odot : Dual color(WW/CW)$

Zone 1/2/3/4 + RGB : RGB

Zone 1/2/3/4 + (a): RGBW

Zone 1/2/3/4 + (B): RGB+WW/CW

For example, long press 1 and 669 key for 2s will set zone 1 as RGB light type.

When remote light type set ok, the red indicator will light on longer.

On/Off: Turn on/off all four zone light.

1,2,3,4 Zone: Short press turn on zone light, at the same time, select current zone.

Mode: Switch dynamic mode, short press run the next mode, long press 2s run mode cycle.

Speed/Saturation:

For dynamic mode, adjust mode speed,

short press 10 levels, long press 2s get the default speed.

For static RGB color, adjust saturation, namely change current static RGB color to mixed white slowly, short press 11 levels, long press 1-6s for continuous 256 levels adjustment.

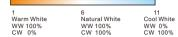


Brightness: Adjust brightness, short press 11 levels, long press 2s get max or min brightness.

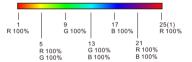
at the same time, multi-color wheel become brightness wheel.

CCT: Adjust color temperature, short press 11 levels, long press adjust WW+CW brightness. at the same time, multi-color wheel become color temperature wheel.

Adjust color temperature by WW/CW channel.



RGB: Adjust static RGB color, short press get 24 kinds static color. at the same time, multi-color wheel become RGB color wheel.

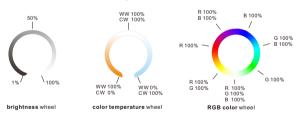


Multi-color wheel:

When it is brightness wheel, touch to change brightness.

When it is color temperature wheel, touch to change color temperature.

When it is RGB color wheel, touch to change RGB color.



Safety information

- 1. Read all instructions carefully before you begin this installation.
- When installing battery, pay attention to the battery positive and negative polarity.
 A long time withhout the remote control, remove the battery.
 When remote distance becomes smaller and insensitive, replace the battery.
- 3. If no response from the receiver, please re-match the remote.
- 4. Gently handle remote, beware of falling.
- For indoor and dry location use only.

IMPORTER: Prima Group 2004 LTD, Bulgaria, 1784 Sofia, Mladost 1, bl. 144, Ground Floor; Phone: +359 2 988 45 72;