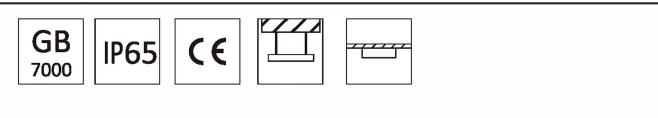
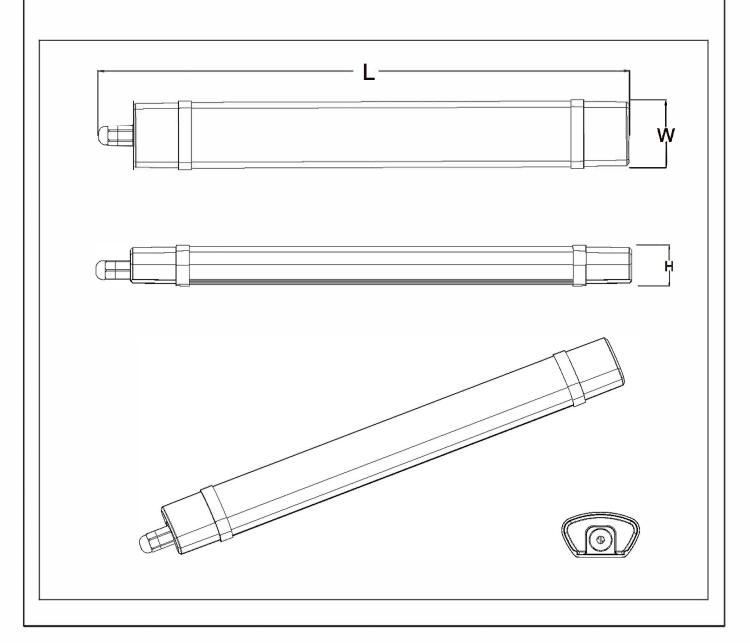
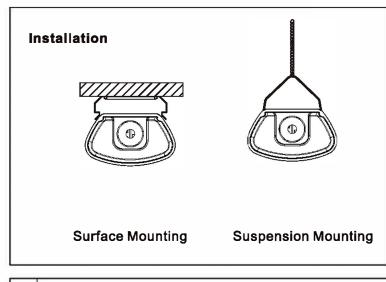


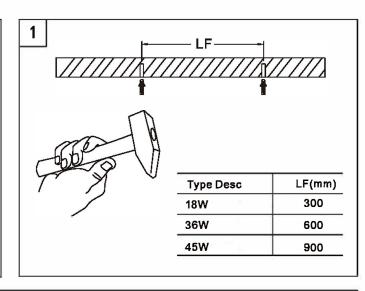
LED Waterproof Fixture instruction

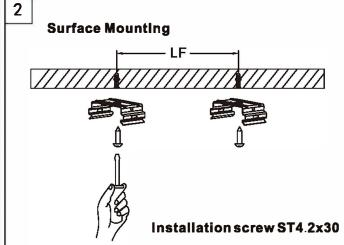


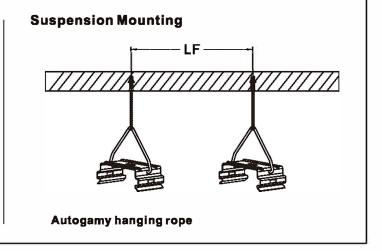
Type Desc	Pmax (W)	Voltage Frequency	ССТ	CRI	Luminous flux(lm)	LED Light Source Specification	L (mm)	W (mm)	H (mm)	LF (mm)
6721/6722	18W	220-240V 50/60Hz	6000K -4000K	≥80	1800lm	SMD2835	605	82	49	300
6723/6724	36W	220-240V 50/60Hz	6000K -4000K	≥80	3600lm	SMD2835	1205	82	49	600
6725/6726	45W	220-240V 50/60Hz	6000K -4000K	≥80	4500lm	SMD2835	1505	82	49	900

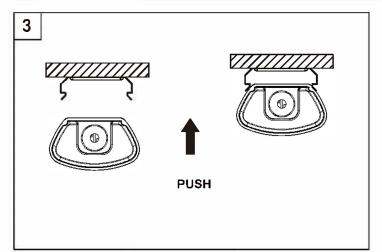


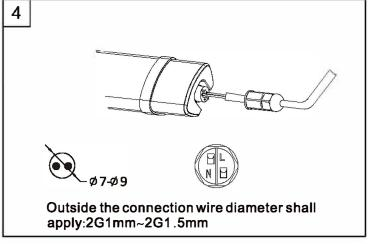












Safety Notice

- 1. The luminaire shall be installed by a qualified electrician and wored in accordance with the latest IEE electrical regulations or the national requirements
- 2. Donot switch on before complete installation
- 3. The luminaire shall, underno circumstance, be covered with insulation matting or similar material.
- 4. In any case of malfunction disconnect luminaire from supply immediately. Do not try to repair the luminaire your self, repair should only be done by professional person or official service agent.
- 5. The LED lighting source is not replaceable
- 6. The light source of this luminaire is not replaceable; when the light source reaches its endof life the whole luminaire shall be replaced
- 7. This marking indicates that this product should not be disposed with other household wastes throughout the EU. To prevent possible harm to the environment or human health from uncontrolled waste disposal, recycle it responsibly to promote the sustainable reuse of material resources. To return your used device, please use the return and collection systems or contact the retailer where the product was purchased. They can take this product for environmental safe recycling.



